Innovative Ideas from the Bay Area A Disclaimer

Steve Heminger, Executive Director Metropolitan Transportation Commission

APTA Annual Meeting

October 5, 2015



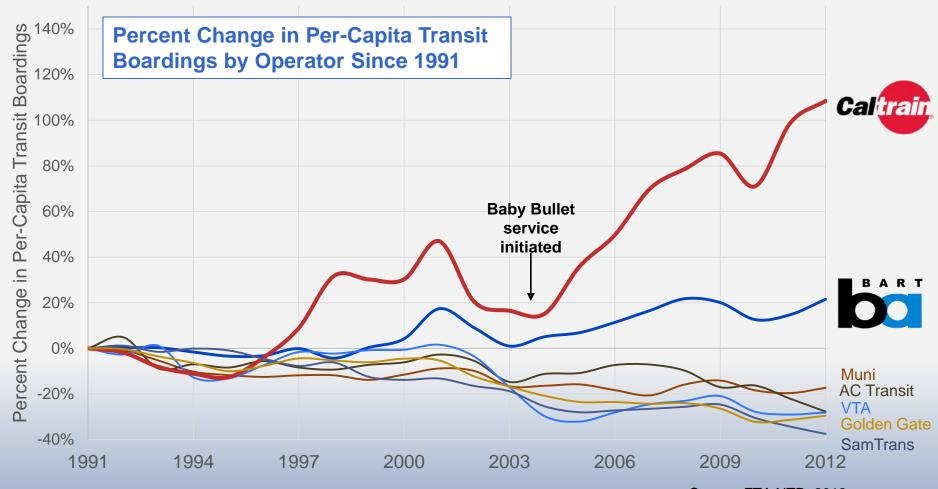
How Hot Is the Bay Area Economy?





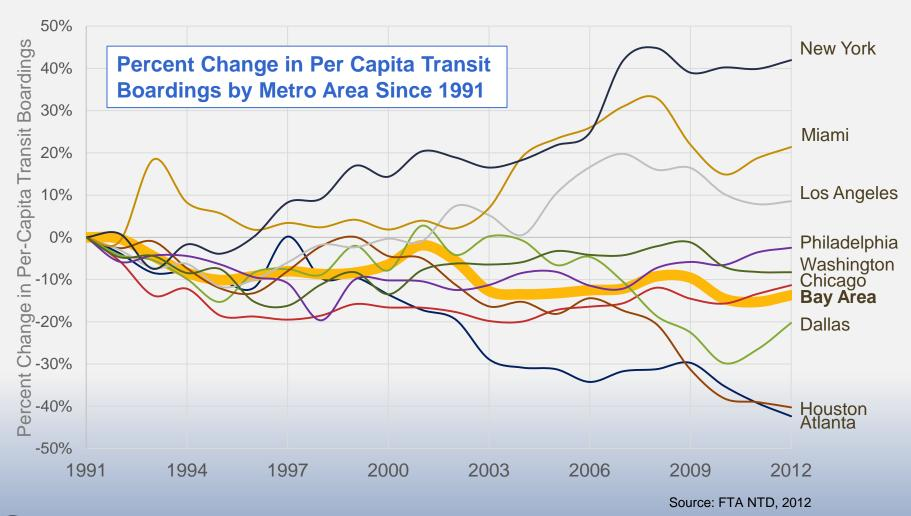
Source: Franchise Tax Board, 2013

GOOD NEWS: We Know How to Grow Transit Ridership



Source: FTA NTD, 2012

BAD NEWS: Bay Area Lagging Its Metro Peers



Three Major Job Centers



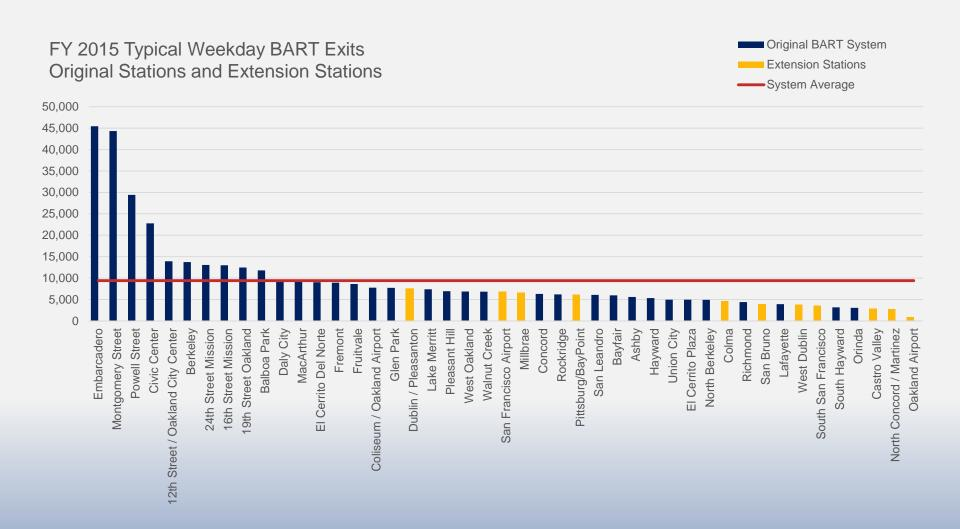
Top Ten Congestion Locations – 2013

- 1 I-80 EB US-101 to Hillcrest Road (east of Treasure Island Tunnel)
- I-880 SB I-238 to Dixon Landing Road
- US 101 SB Fair Oaks Avenue to Oakland Road
- I-80 WB West of CA-4 to Powell Street
- 5 I-680 NB Bollinger Canyon Road to Treat Boulevard
- 6 I-580 WB San Joaquin County line to Fallon Road
- I-680 NB CA-262/Mission Boulevard to CA-84
- I-80 EB W Grand Avenue to Gilman Street
- CA-24 EB 27th Street to Wilder Road
- 10 US-101 NB Woodside Road to Hillsdale Boulevard





Land Use Hasn't Caught Up





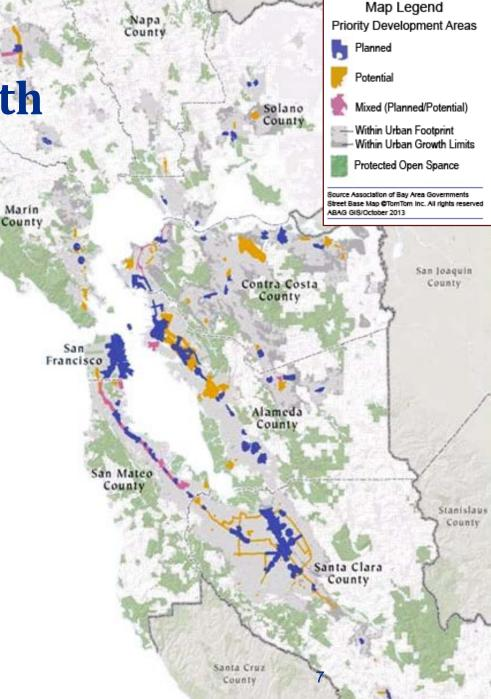


Plan BayArea 2040

Investment Strategy

2040 Focused Growth

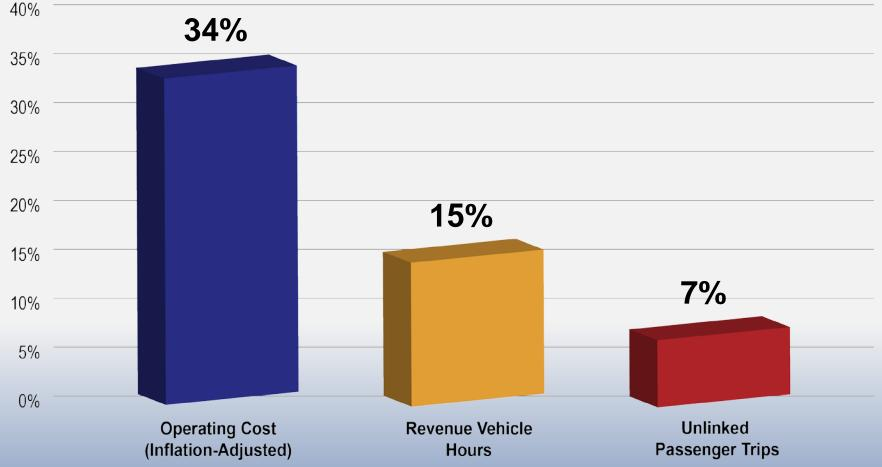
- Priority Development Areas:
 - 3% of region's land
 - 77% new homes
 - 63% new jobs
- All growth within existing urban growth boundaries/ limit lines





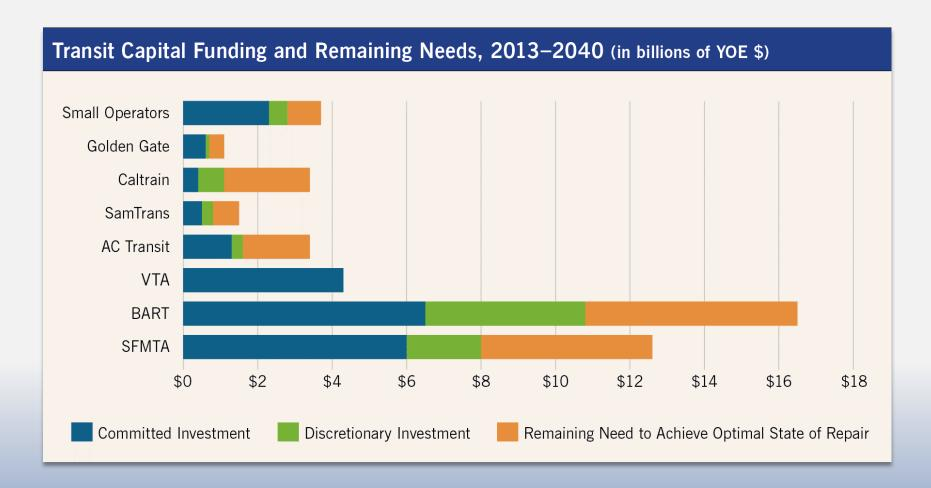
Getting a Handle on Cost

Bay Area Large Operators: Percent Change in Cost and Performance Indicators (1997-2008)





\$20 Billion in Transit Repairs





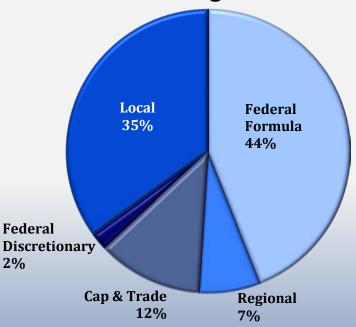
Transit Core Capacity

\$7.5 billion Transit Core Capacity Challenge Grant Program

- Focused on modernizing SFMTA, BART, AC Transit fleets
- Over 80 percent of all Bay Area riders, over 75 percent of minority and low-income riders
- Leverage federal funds with state, regional and local money
- Requires transit agencies to meet performance objectives, improve cost-effectiveness



Transit Core Capacity Challenge Grant Funding Plan





Betting on Transit

Plan Bay Area Investments by Mode \$292 Billion

