MOBILITY IN THE SAN FRANCISCO BAY AREA

Steve Heminger Executive Director Metropolitan Transportation Commission (MTC) Oakland, California

ITS World Congress, Tokyo, Japan

Session ES10 - ITS Enabling Next Generation Mobility October 17, 2013





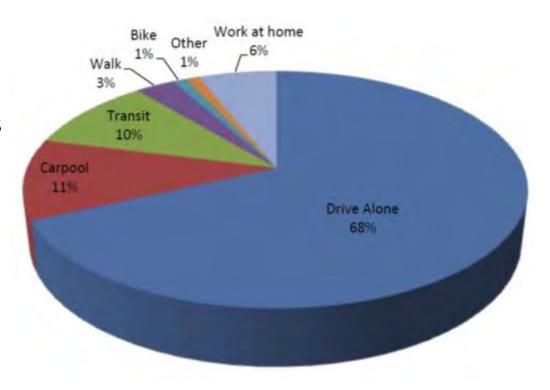
- Independent regional agency created by the state
- Jurisdiction includes9 Bay Area counties
- Governed by 21-member board
- Responsibilities include:
 - Planning
 - Funding
 - Coordination
 - Operations
 - Advocacy





Bay Area Transportation Basics

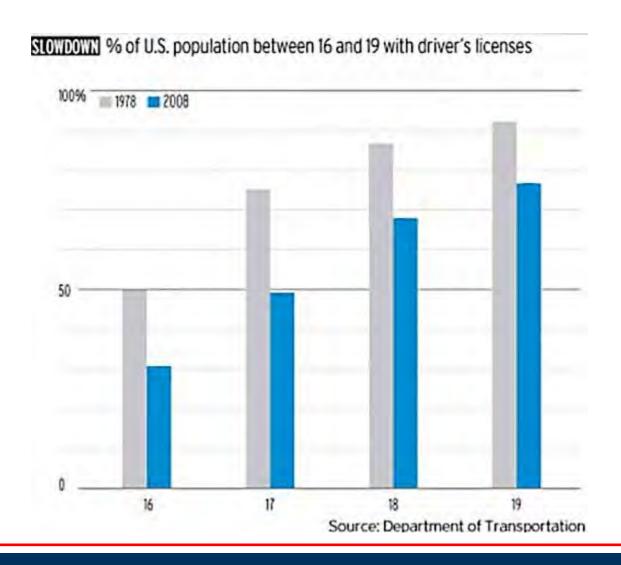
- 4.6 million cars
- Eight toll bridges
- > 1,420 miles of highway
- > 450 miles of carpool lanes
- 20,000 miles of local streets and roads
- > 28 transit agencies
- 6th most congested region in the U.S.



Bay Area Commute Modes 2010

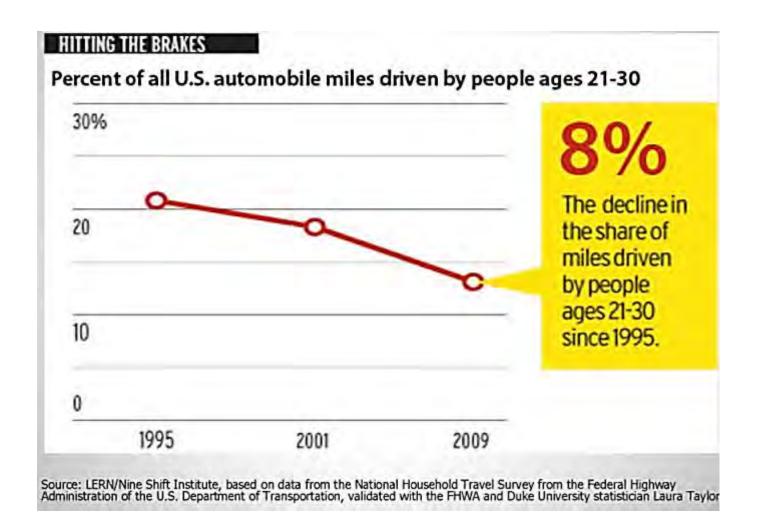


Is the digital revolution driving a decline in U.S Car Culture?





Or is it the lifestyle changes of the Millennial Generation?

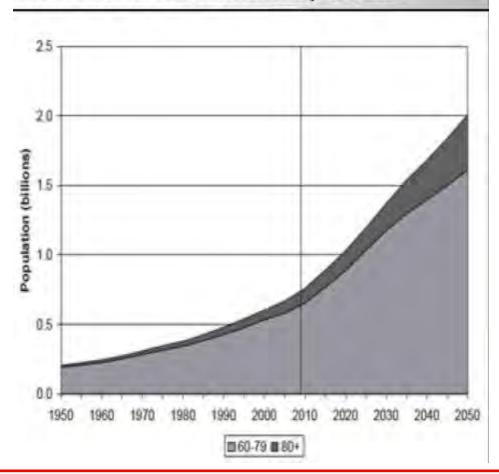




Or is it the graying of societies the world over?

World Data

Source: United Nations, 2010





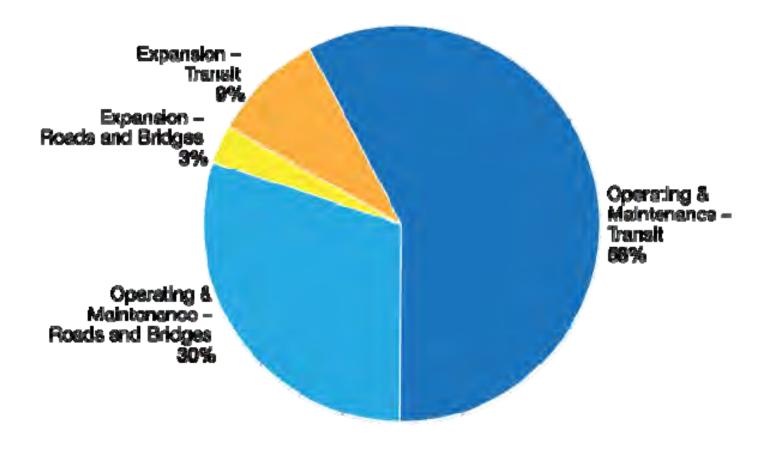
Or is it just those U.S. "Baby Boomers?"

> 10,000 U.S. "Baby Boomers" will turn 65 every day for next two decades.





Plan Bay Area – \$277 billion Investment Strategy by Function





88% Operations and Maintenance 67% Public Transit

ITS Building Blocks

- > 511 traveler information
- Clipper® electronic fare payment
- ➤ FasTrak® Electronic toll collection
- Freeway Service Patrol
- Freeway Performance Initiative (ramp metering)
- Program for Arterial System Synchronization (PASS)















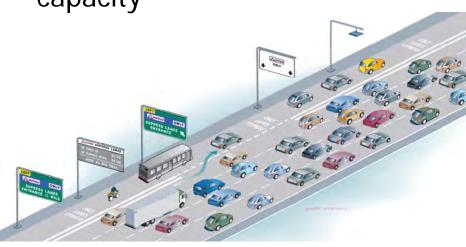
Regional Express Lane System

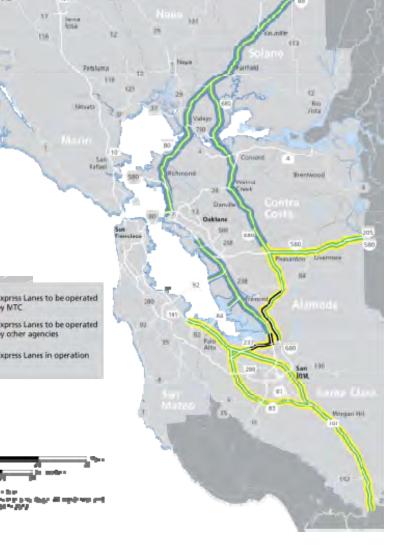
> 570 miles in multiple phases

Build on success of HOV network

▶ 450 carpool miles in past 20+ years

Offer reliable travel option by making better use of excess HOV lane capacity







Transit Performance Initiative

Approach

- Performance improvements in major transit corridors
- Improvements in ridership and service productivity

Performance Targets

- ➤ Reduce per-capita GHG emissions
- ➤ Reduce VMT per capita
- ➤Increase non-auto mode share





Bay Area Bike Share Pilot

- > 700 bicycles in San Francisco, Mountain View, Redwood City, Palo Alto & San Jose
- > 1470 members in San Francisco
- > 870 members in other cities
- > 24,000 trips since launch


























Innovation Showcase: Car/Vehicle Sharing














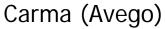


Innovation Showcase: Dynamic Ridesharing


















Innovation Showcase: Electric Vehicles

- Electric vehicle charging stations
- > Electrifying
 - Municipal EV fleets
 - City CarShare fleet
- Tribal Nation Electric Vehicles










Innovation Showcase: The Road Less Traveled





(photo Liz Haifalia/Chronicle)

Steve Heminger

Executive Director Metropolitan Transportation Commission

sheminger@mtc.ca.gov

http://mtc.ca.gov/

